

Bronze eDofE Remote Launch

Welcome to DofE



Firstly, congratulations on taking your first step onto your DofE journey! You're about to start the adventure of a lifetime. The DofE will give you a chance to make a difference, get fit, learn a new skill and get out in the countryside.

Whilst your introduction to DofE is different, we are determined you will still be able to do your DofE and have a great time. DofE has launched #DofEwithadifference to support you to complete your activities from home. Support if available from your leaders during this time.

Once you have logged in for the first time, you will receive a pack to your home. This will include assessor report cards.

We have made this guide to support you with selecting your activities, recording this on eDofE and get going with your DofE remotely!

How long will it take me?



Activities for each DofE section take a minimum of one hour per week over a set period of time, so they can be fitted in around your studies and life outside school. You'll need to participate regularly and show that you're committed to your DofE during this time.



Programme Idea



You will need to pick an activity for Volunteering, Physical and Skill. You will receive further guidance from your Leader regarding the Expedition section. <u>Choosing activities video</u>

The Programme ideas sheet is a great way to inspire you with activities and check they are in the correct section. <u>Programme ideas sheet</u>

There are lots of activities you can do for your DofE from home for Volunteering, Physical and Skill. <u>#Dofewithadifference activities</u> Don't worry if there is other activities you want to do when school reopens because we are allowing you to change your activity again with no extra time to be redone. <u>How to change activities video</u>.





Tips

You can continue with activities you are already doing. All sections do not need to be done at the same time but can be.

You will need to set a goal for each activity.

You need to identify an assessor for each section before you begin <u>Assessors during COVID-</u><u>19</u>.

Volunteering – Must be a charity or community interest activity. You cannot volunteer for a commercial organisation. During COVID-19 you can now volunteer to support a family member for example helping a younger sibling with their school work.

Physical and Skill - Check the activity is in the correct section on the programme ideas sheet.


For logging on via DofE App



For easy *e*DofE access, you can download the 'DofE' App from an App Store for free. You can login for the first time and save your password. You can use the App for uploading assessor reports.

How to use the App video – Please visit to show you how to use the App!

Please click here for user guide!



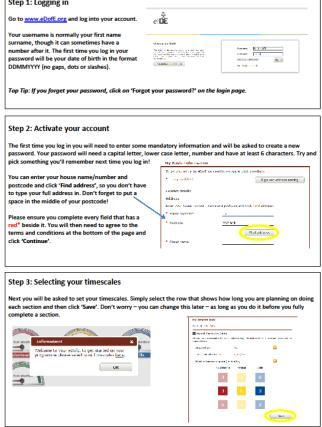
For logging on via eDofE.org



10 Step eDofE User Guide for Participants

Use eDofE to record the progress of your DofE programme and to submit evidence to your Leader so you can receive your certificate and badge on completion.

Step 1: Logging in Go to www.eDoff.org and log into your account. Your username is normally your first name sumame, though it can sometimes have a number after it. The first time you log in your password will be you date of birth in the format DDMMYYYY (no gaps, dots or siashes). Top Tip: If you forget your password, click on 'Forget your password Step 2: Activate your account Step 2: Activate your account The first time you log in you will need to enter some mandatory infor password. Your password will need to enter some mandatory in



Updated 04/09/2019

Assessor Reports and Evidence

All sections need an **adult assessor report.** This cannot be done by a member of your family.


If you are doing an activity at home, you must identify an assessor. You can show them evidence and they can then write your assessor report. For further details on how to do this please visit <u>Assessors during COVID-19</u>.

A weekly activity log provides a good diary of your progress.

When you have completed your sections, add your assessor's reports and supporting evidence and submit the section for approval.

<u>Assessor reports</u> can be done by using the paper template and uploaded by the participant as a photo or scan to eDofE.

Assessor reports can be uploaded directly by the assessor online via dofe.org/assessor. The participant must give them their eDofE number and check that this has been uploaded. If not the participant must speak with the assessor.





eDofE Process



Participant submit programme planner for each section to DofE Leader/Manager **before** starting the activities.

Participant adds an assessor report for each section once completed the activities. This is then approved by a DofE Leader/Manager. They may query a section asking for more information.

Once all four sections are complete the Award goes to be verified by the Award Verifier. The Award Verifier works to a <u>checklist</u>. They may query a section asking for more information.

Once all approved a certificate and badge is issued at an Awards event.

Remember to log back in to check Leader and Verifier comments!

Have fun!





If you complete your Gold you get to collect your certificate at the Palace!

If you are unsure please contact your DofE Leader this can be done via eDofE! Once you have completed your Bronze you could move onto Silver...!