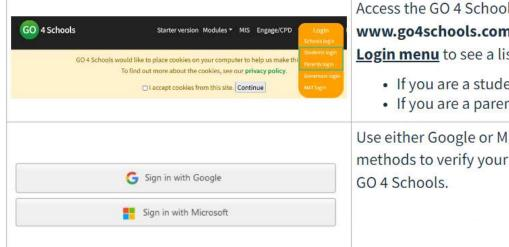


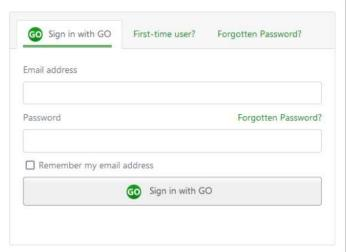
## Web Access Parents/Carers and Students



Access the GO 4 Schools website at www.go4schools.com and hover over the **Login menu** to see a list of Portals in GO.

- If you are a student, choose Student.
- If you are a parent, choose Parent.

Use either Google or Microsoft Sign-in methods to verify your identity and log into

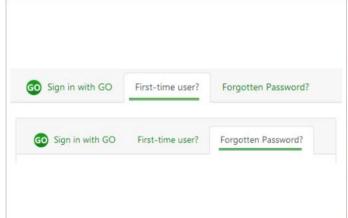


Using the Login form, submit your email address and password.

If you are a parent, GO 4 Schools has synced your email from the school (if you've chosen to share it).

If you are a student, the school has shared your email with you.

- If you have not logged in before, choose First-time user.
- If you have forgotten your password and need to reset it, choose Forgotten your Password.



Here you must submit your school email address as it is the only one known by GO 4 Schools.

You will receive an automated email from noreply@go4schools.com to the address you've submitted. Typically it'll arrive in seconds, but it may take a few minutes. If you can't see this email, it is worth checking your email junk folder.



## Password reset

## Change your password

Update your password in the boxes below and click the "Change" button.

Confirm new password:

- Be at least 8 characters long

- Be at least 8 characters long
  Have not been previously used on GO 4 Schools
  Contain the following:

  At least 1 upper case character (from A-Z)

  At least 1 lower case character (from a-z)

  At least 1 numerical character (from 0-9)

  At least 1 special character (from @ # \$ , % ^ & \*)

Change

The email will contain a link for you to follow and continue setting up a new password in GO 4 Schools.

The link will only be valid for one hour.

Please follow the rules for your new password, and remember to agree to the privacy policy.